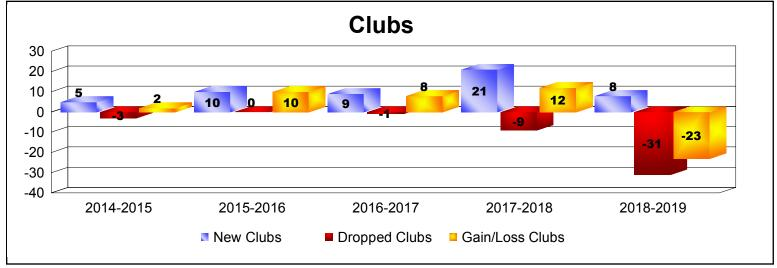
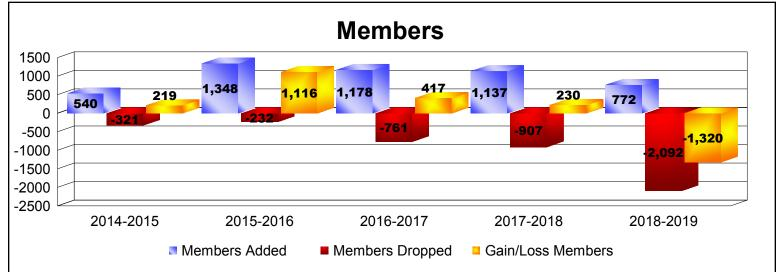
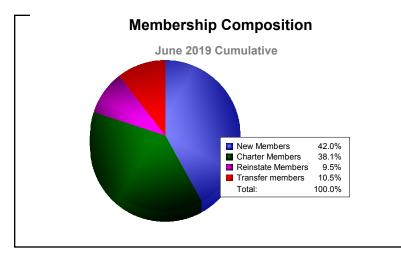
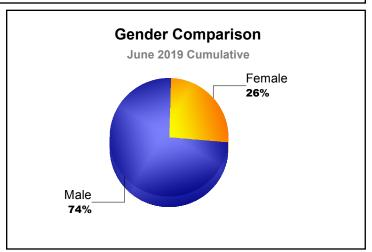
District 315A1 As of June 2019 Cumulative

Year	New Clubs	Dropped Clubs	Gain/ Loss Clubs	New Members	Charter Members	Reinstate Members	Transfer Members	Total Member Added	Total Members Dropped	Gain/ Loss Members
2014-2015	5	-3	2	325	149	61	5	540	-321	219
2015-2016	10	0	10	1090	219	19	20	1348	-232	1116
2016-2017	9	-1	8	404	315	271	188	1178	-761	417
2017-2018	21	-9	12	142	790	5	200	1137	-907	230
2018-2019	8	-31	-23	324	294	73	81	772	-2092	-1320
Average	11	-9	2	457	353	86	99	995	-863	132









MBR0065 Page 1 of 1 10/3/2019 3:08:48PM